

BOOK 1

A Good Start Reading Short "a" Words

Printable Downloads



Practice "b" and "d"

Ask the child to identify each letter for practice distinguishing lowercase "b" and "d". You may want to cut this sheet into strips. Additional copies may be downloaded from our website for more practice.

 b
 d
 b

 d
 b
 d

 b
 d
 b

Practice "b" and "d"

Ask the child to identify each letter for practice distinguishing lowercase "b" and "d". You may want to cut this sheet into strips. Additional copies may be downloaded from our website for more practice.


 d
 b
 b

 b
 d
 d

 d
 d
 d

Vowel Card Short "a"

Place the short "a" vowel card on the table for all lessons in this book.



- 1. Place the short "a" vowel card on the table for reference.
- 2. Download and print our "at" letter cards (or make your own).
- 3. Teach a says "a", t says "t".
- 4. Teach "a" and "t" together say "at".
- 5. Teach and show that by moving a letter and placing it in front of "at" that a new word is formed (bat, fat, rat, etc.).
- 6. Change the beginning letter to form different words.

b	f	r
C	at	h
S	m	р

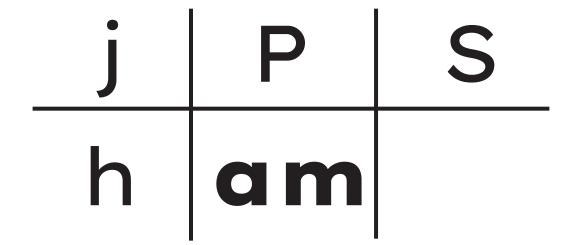
- 1. Place the short "a" vowel card on the table for reference.
- Download and print our "an" letter cards (or make your own).
- 3. Teach a says "a", n says "n".
- 4. Teach "a" and "n" together say "an".
- 5. Teach and show that by moving a letter and placing it in front of "an" that a new word is formed (can, pan, ran, etc.).
- 6. Change the beginning letter to form different words.

C	p	r
†	an	f
V	m	D

- 1. Place the short "a" vowel card on the table for reference.
- 2. Download and print our "ad" letter cards (or make your own).
- 3. Teach a says "a", d says "d".
- 4. Teach "a" and "d" together say "ad".
- 5. Teach and show that by moving a letter and placing it in front of "ad" that a new word is formed (had, pad, bad, dad, etc.).
- 6. Change the beginning letter to form different words.

h	p	b
	ad	m
S		d

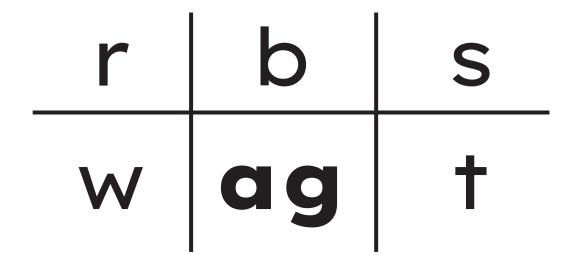
- 1. Place the short "a" vowel card on the table for reference.
- 2. Download and print our "am" letter cards (or make your own).
- 3. Teach a says "a", m says "m".
- 4. Teach "a" and "m" together say "am".
- 5. Teach and show that by moving a letter and placing it in front of "am" that a new word is formed (jam, Pam, Sam, ham).
- 6. Change the beginning letter to form different words.



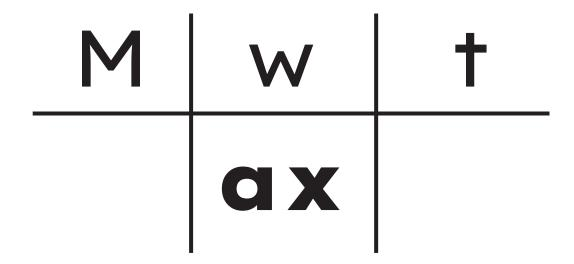
- 1. Place the short "a" vowel card on the table for reference.
- 2. Download and print our "ap" letter cards (or make your own).
- 3. Teach a says "a", p says "p".
- 4. Teach "a" and "p" together say "ap".
- 5. Teach and show that by moving a letter and placing it in front of "ap" that a new word is formed (cap, gap, lap, map, etc.).
- 6. Change the beginning letter to form different words.

C	9	
m	ap	n
r	†	Z

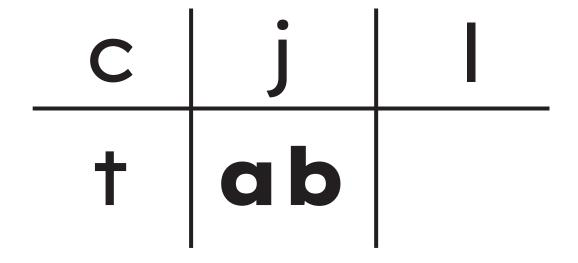
- 1. Place the short "a" vowel card on the table for reference.
- Download and print our "ag" letter cards (or make your own).
- 3. Teach a says "a", g says "g".
- 4. Teach "a" and "g" together say "ag".
- 5. Teach and show that by moving a letter and placing it in front of "ag" that a new word is formed (bag, rag, wag, etc.).
- 6. Change the beginning letter to form different words.



- 1. Place the short "a" vowel card on the table for reference.
- Download and print our "ax" letter cards (or make your own).
- 3. Teach a says "a", x says "x".
- 4. Teach "a" and "x" together say "ax".
- 5. Teach and show that by moving a letter and placing it in front of "ax" that a new word is formed (tax, wax, etc.).
- 6. Change the beginning letter to form different words.



- 1. Place the short "a" vowel card on the table for reference.
- 2. Download and print our "ab" letter cards (or make your own).
- 3. Teach a says "a", b says "b".
- 4. Teach "a" and "b" together say "ab".
- 5. Teach and show that by moving a letter and placing it in front of "ab" that a new word is formed (cab, jab, lab, tab).
- 6. Change the beginning letter to form different words.



Congratulationsl

Student's Name

Learned to read short "a" words

•••••••••

Signed Date





Student's Name

Learned to read short "a" words

Signed

Date

